



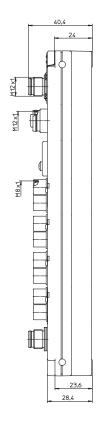
## Profibus I/O Modules with 8-Digital Inputs and 8-Digital Outputs

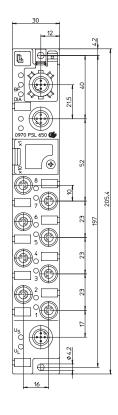
### 0970 PSL 650



## 8 IN / 8 OUT (universal)

Profibus-DP device with 8 digital I/O channels, channels can be used universally as inputs or outputs, M8 socket, 3 poles, rotary switches for addressing, M12 bus connection, M12 power supply.





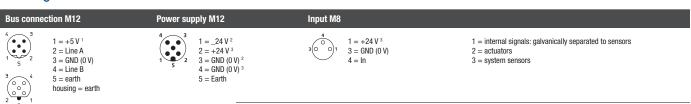
#### **Bit Assignment**

Bit	7	6	5	4	3	2	1	0
M8 Input								
Byte 0	8	7	6	5	4	3	2	1
M8 Output								
Byte 0	8	7	6	5	4	3	2	1

#### **Diagnostic Indication**

LED	Indication	Condition
18	yellow	channel status
18	red	periphery fault
Us	green	sensor/system power supply
UL	green	actuator power supply
BF	red	bus error
DIA	red	common indication for periphery faults

### **Pin Assignment**







### **Profibus I/O Modules with 8-Digital Inputs and 8-Digital Outputs**

0970 PSL 650

#### **Technical Data**

**Environmental** 

Degree of protection **IP 67** 

Operating temperature range -10°C (+14°F) to +60°C (+140°F)

Mechanical

Weight 200 g Housing material PBT

**Bus system Profibus** ID number 09C9 hex GSD file Lum\_09C9.GSD Transmission rate max. 12 MBaud Address range 1-125 dec Rotary address switches 1-99 dec Default address 99 dec

System/Sensors power supply

Rated voltage 24 V DC Voltage range 19-30 V DC Power consumption 90 mA Reverse polarity protection yes

Input power supply Us

Voltage range min. (USystem - 1.5 V)

100 mA (at Tamb 30°C) per socket Sensor current

Short circuit-proof

Indication LED green

Inputs Type 3 acc. to IEC 61131-2

Rated input voltage 24 V DC Channel type N.O. p-switching Number of digital channels max. 8

Channel status indicator LED yellow per channel Diagnostic indication LED red per channel

**Output power supply** UL

Rated voltage 24 V DC Voltage range 19-30 V DC Reverse polarity protection yes/antiparallel diode

Indication LED green **Outputs** 

Rated output current 0.5 A per channel

Short circuit-proof yes

Max. output current 4 A per module

Overload-proof yes Number of digital channels max. 8 Channel type N.O. p-switching

Channel status indicator LED yellow per channel Diagnostic indication LED red per channel

Diagnostic

Module diagnostic and single channel diagnostic according to Profibus specification (please see operating instructions under www.beldensolutions.com/ downloads)

Included in delivery/accessories

**Dust covers M8** 2 pieces Attachable labels 10 pieces

# **Part Number**

0970 PSL 650



